Best Practices in Supporting Family Caregivers Who Care for Older Adults

August 28, 2019

Wendy Fox-Grage

AARP Public Policy Institute


wfgrage@aarp.org



1st Major Research Report in this Emerging Field of Managed Long-Term Services and Supports and Family Caregivers

Rationale:

- Family caregivers are major providers of care
- Some family caregivers are in need of support themselves
- Managed long-term services and supports is rapidly expanding
- Managed care plans can lead the way toward person- and family-centered care





Emerging Issue for Managed Care Plans

Family caregivers should include family, friends, neighbors, or anyone considered "family" by the member

Family caregiving supports are growing but not yet commonplace in managed long-term services and supports

Focus has been on support for the individual member, not the family unit

Stakeholders have focused on "preventing harm" and consumer protections

Several promising practices and lots of opportunities



Health Plan Best Practices to Help Family Caregivers

- The medical record and service plan can identify family caregivers
- Family caregivers are assessed for their own needs and well-being
- Family caregivers can participate in care planning
- Family caregivers and care coordinators can have each others' contact information
- Care coordinator can refer them to training to learn caregiving skills such as administering meds and wound care
- Care coordinator can refer them to respite care and other needed services such as evidence-based caregiver support services, especially for dementia
- Consumers and family caregivers are on advisory committees



Truven Study for AARP: 19 Managed LTSS Contracts (2014 data) ** New Study to be Published in Dec. 2019

Acknowledgement of Family Caregivers	Care Coordinator Contact Info Given to Family Caregivers	Training of Family Caregivers is a Covered Benefit
15 state contracts	9 state contracts	3 state contracts



Plan Innovations

To highlight how progressive managed care plans are supporting family caregivers who are caring for plan members with LTSS needs

To learn from each other and to adopt practices to better care for members and their family caregivers

AARP PUBLIC POLICY INSTITUTE

NOVEMBER 2017

Long-Term Services and Supports Scorecard Emerging Innovations

Emerging Innovations in Managed Long-Term Services and Supports for Family Caregivers

Susan C. Reinhard Wendy Fox-Grage Lynn Friss Feinberg AARP Public Policy Institute Barbara Coulter Edwards Jim Downie Debra Moscardino Health Management Associates



www.longtermscorecard.org









Most Encouraging:

- Multiple plans identified that understanding and addressing the needs of family caregivers was a current priority for the plan
- All administrators expressed interest in learning more about promising practices and staying in dialogue on the topic





New AARP Study with IBM Watson Health: Review of 23 State MLTSS Contracts

- Eligibility for care plan development (family caregiver assessment)
- Care coordination standards regarding family caregivers
- Benefits (services to family caregivers and how they are defined and capped)
- Studies, experiments, and innovative practice developments involving family caregivers



Best Practices in Supporting Family Caregivers Who Care for Older Adults


August 28, 2019

Harold N. Urman, Ph.D.

Vital Research
hurman@vitalresearch.com



I-SAT Family/Caregiver Survey



[∂ Ove	rall Satisfaction	Very Satisfied			Very Dissatisfied
51. (Overall, how satisfied are you with the services PACE provides?	\bigcirc	\bigcirc	\bigcirc	\bigcirc
		Definitely	Probably	Probably Not	Definitely Not
52. I	Has PACE helped you be a better caregiver?	\bigcirc	\bigcirc	\bigcirc	\bigcirc
53. \	Would you recommend this PACE program to a friend?	\bigcirc	\bigcirc	\bigcirc	\bigcirc
54. \	What do you like <u>best</u> about the PACE program?				
55. I	How can the PACE program be enhanced?				
56. I	How has PACE helped <i>you</i> ?				

CAREGIVER BURDEN

Please read each question and indicate on the **left** how you felt **before** the person you care for was enrolled in PACE. Then, on the **right**, tell us how you feel **now** that the person you care for is enrolled in PACE.

	Before PACE				Now					
Never	Rarely	Sometimes	Quite Frequently	Nearly Always	Do you feel?	Never	Rarely	Sometimes	Quite Frequently	Nearly Always
0	0	\circ	0	0	39. That because of the time you spend with the person you care for that you don't have enough time for yourself?	0	0	0	0	0
0	0	0	0	0	40. Stressed between caring for the person you care for and trying to meet other responsibilities (work/family)?	0	0	0	0	0
0	\circ	\circ	\circ	\circ	41. Angry when you are around the person you care for?	0	0	0	0	0
0	0	0	0	0	42. That the person you care for currently affects your relationship with family members or friends in a negative way?	0	0	0	0	0
0	\circ	\circ	\circ	\circ	43. Strained when you are around the person you care for?	0	0	0	0	0
0	0	0	0	0	44. That your health suffered because of your involvement with the person you care for?	0	0	0	0	0

METHODOLOGY

Mailed survey with telephone follow-up for some centers.

30 PACE Centers

973 Caregiver Responses

SURVEY COMPONENTS

Zarit-12 Caregiver Burden Scale

Overall Satisfaction with PACE

Recommend PACE to a friend

Better Caregiver because of PACE

CAREGIVER CHARACTERISTICS

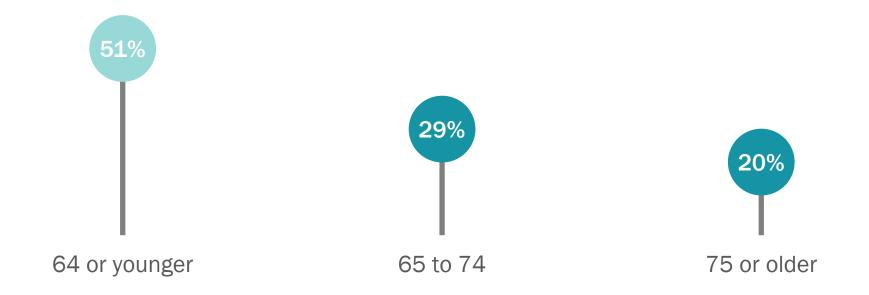
Female

Live with Participant

710/0

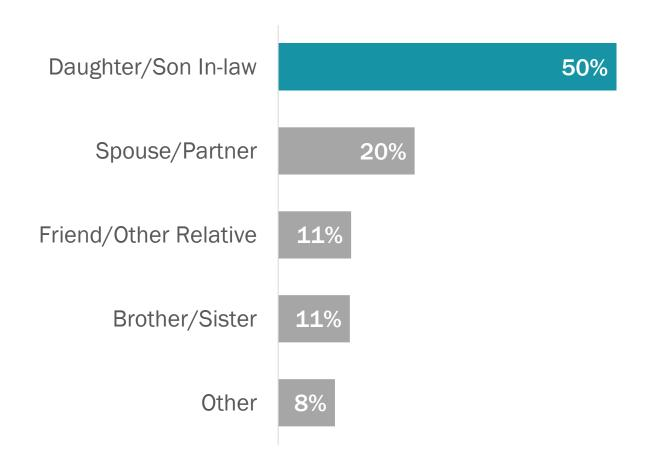
CAREGIVER AGE

More than 50% of all caregivers are 64 years old or younger.



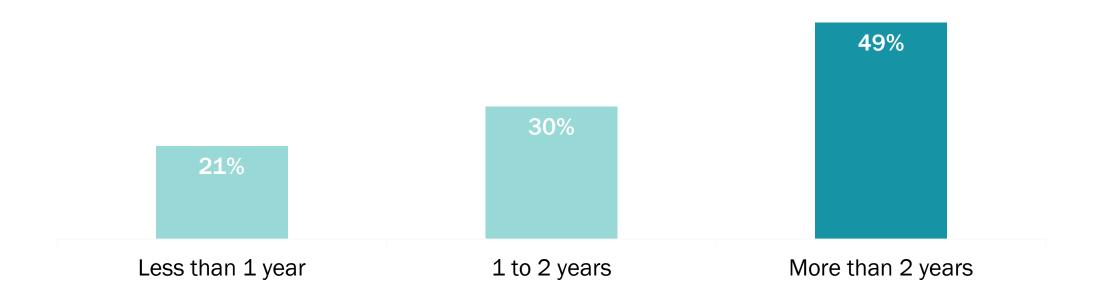
CAREGIVER RELATIONSHIP

Half of all caregivers are daughter or son in-law.



PARTICIPANT PACE ENROLLMENT

Close to 1/2 of all participants have been enrolled in PACE for more than 2 years.



SATISFACTION AND LOYALTY

Overall Satisfaction

Recommend

96%

97%

BETTER CAREGIVERS

9 out of 10 caregivers said that PACE has helped them become a better caregiver.



THE IMPACT OF PACE

- I'm able to focus more on my own health.
- PACE gave me back my sanity and allowed me to continue working.
- I can enjoy my father more easily and I don't feel a need to strangle him much.
- Taken my loneliness in caring for my husband away.
- Given me more time with other family and friends.
- PACE has helped me gain more free time, advice and assistance with caregiving techniques.
- PACE has brought cohesiveness and balance to all the different and sometimes moving parts that is required to care for a loved one.

BURDEN DEFINED

"Caregiver burden is the degree to which a carer's emotional or physical health, social life or financial status had suffered as a results of caring for their relative. (Zarit et al., 1986)."

"Caregiver burden is the strain or load borne by a person who cares for a chronically ill, disabled, or elderly family member (Stucki & Mulvey, 2000). It is a multidimensional response to physical, psychological, emotional, social, and financial stressors associated with the caregiving experience."

IMPORTANCE OF CAREGIVER BURDEN

- One study found that caregiver depressive symptoms were found to be the most consistent predictor of increases in healthcare cost.
- Caregiver burden and fatigue exacerbates the patients' high hospital and emergency dept use.

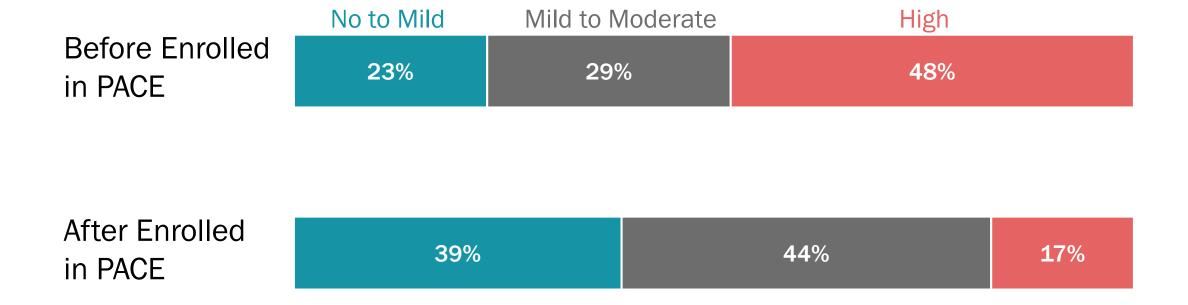
BURDEN DECREASED

580/0

of caregivers
reduced their level
of burden after
their loved one was
enrolled in PACE

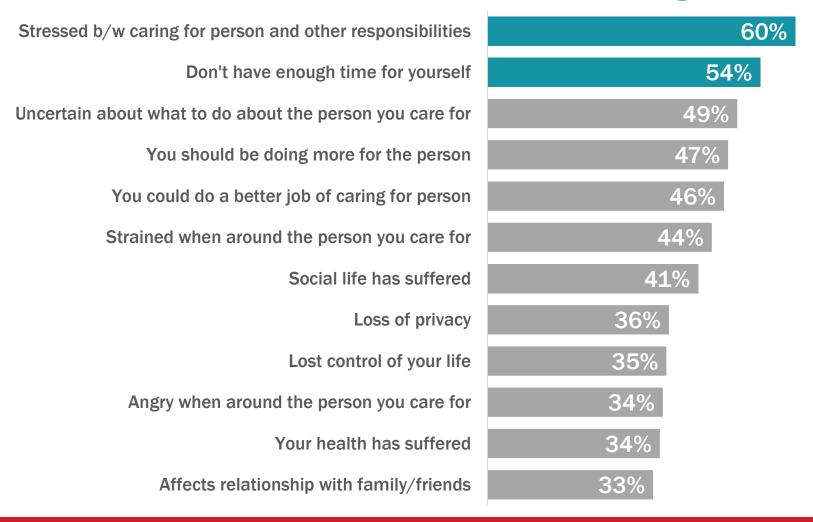
BURDEN DECREASED

Caregiver burden decreased significantly after being enrolled in PACE.



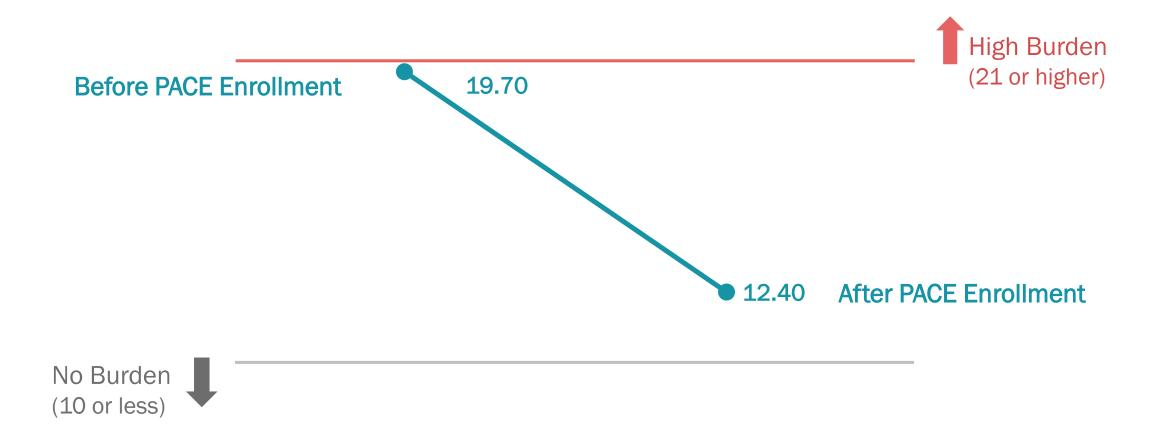
POSITIVE CHANGES IN BURDEN

More than 1/2 of all caregivers feel they have more time for themselves and are less stressed about meeting other responsibilities.



CAREGIVER BURDEN

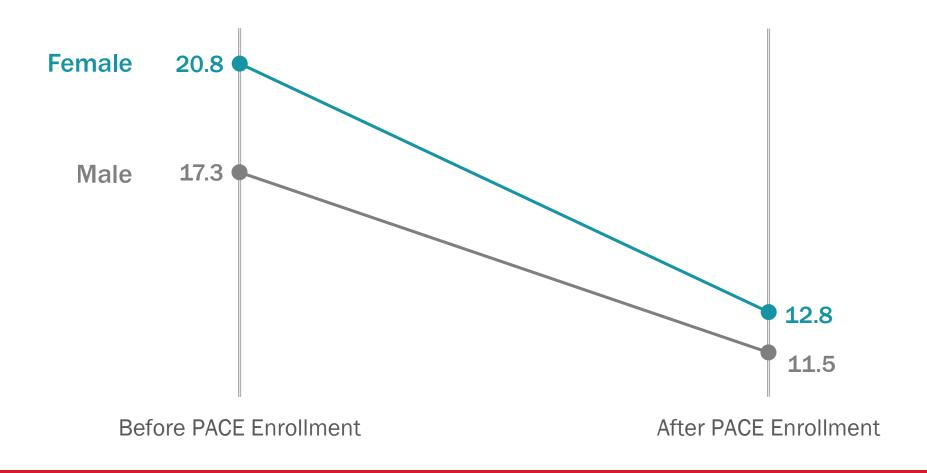
Caregiver burden was reduced from nearly high levels of burden to mild levels of burden.





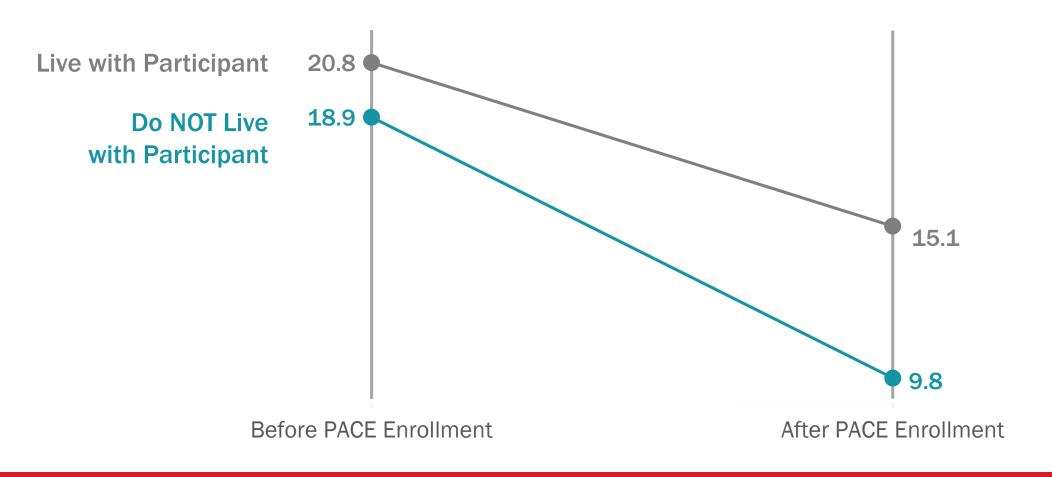
CAREGIVER BURDEN BY GENDER

Females experienced an 8-point reduction in burden compared to nearly 6-points for Males.



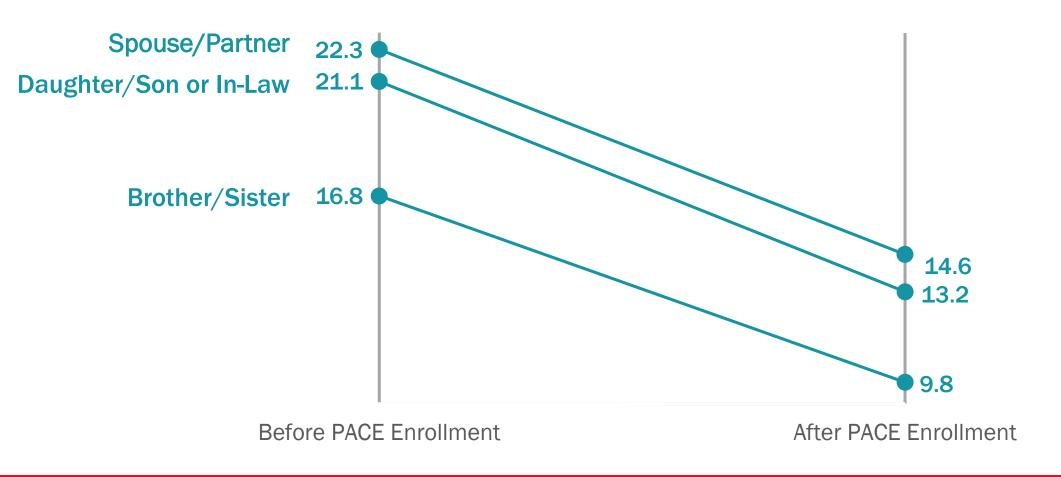
CAREGIVER BURDEN BY LIVING SITUATION

Caregiver who do NOT live with the participant experience a significantly greater reduction in burden.



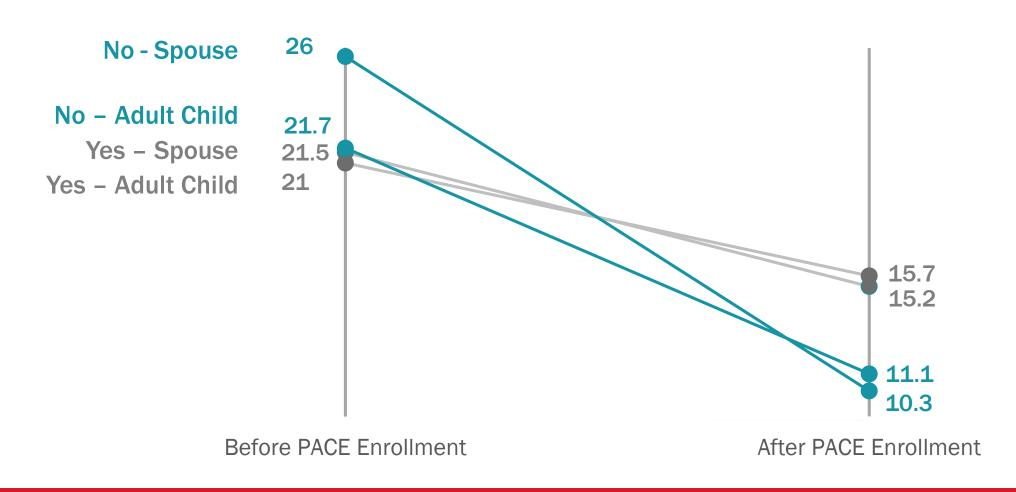
CAREGIVER BURDEN BY RELATIONSHIP TO PARTICIPANT

Caregiver burden is reduced for all individuals providing care to the PACE participant.



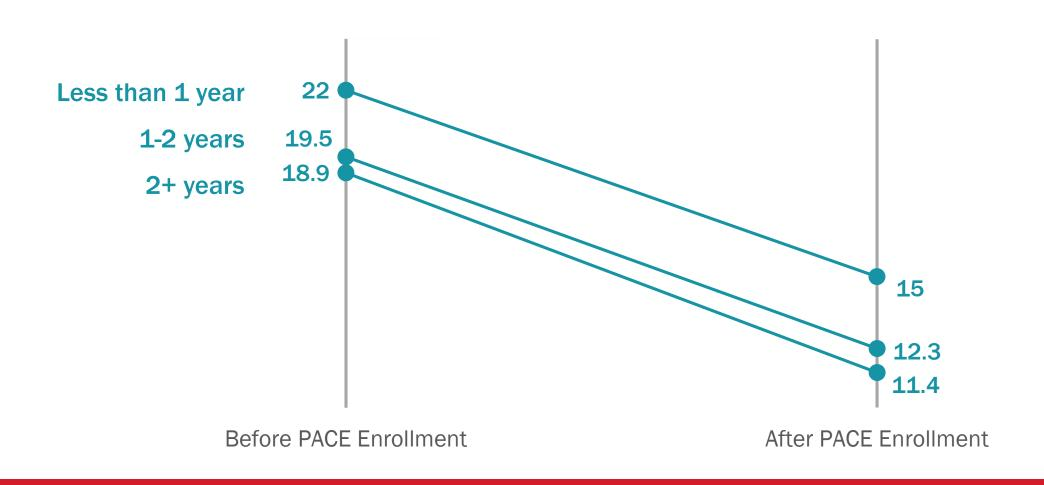
CAREGIVER BURDEN BY RELATIONSHIP & LIVING SITUATION

Caregiver who do NOT live with the participant experience a significantly greater reduction in burden regardless of relationship.



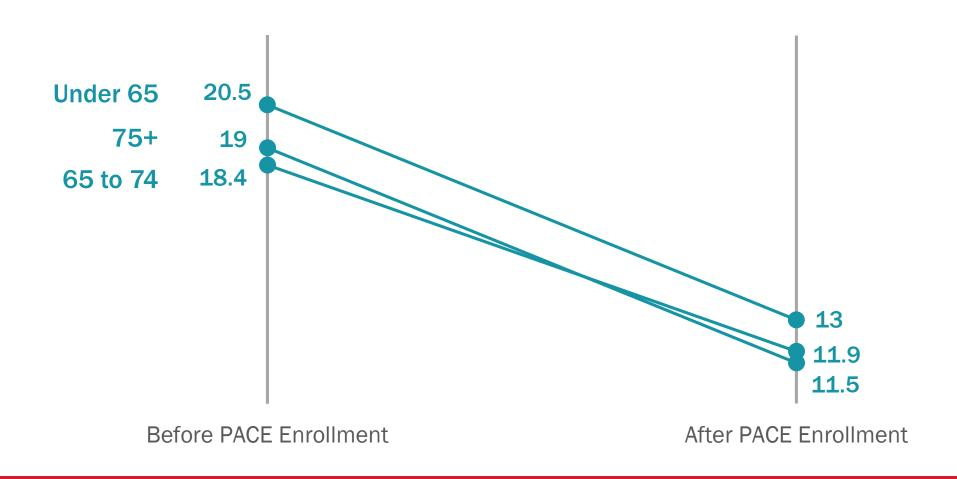
CAREGIVER BURDEN BY LENGTH OF ENROLLMENT

No difference in caregiver burden by years of enrollment in PACE.



CAREGIVER BURDEN BY AGE

Age of the caregiver does not affect caregiver burden.



WHAT CAN PACE DO?

- Some caregivers feel disconnected, ignored or degraded by health care providers.
- Be aware of some of the symptoms that may accompany caregiver burden
- Communication with caregivers is critical.
- In one study, caregivers said they preferred to receive information from peer-topeer forums, fact sheets, checklists and educational videos.
- Assess the problem areas caregivers are experiencing.







Program of All-inclusive Care for the Elderly

An Overview

August 2019

What is PACE? Program of All Inclusive Care for the Elderly

An integrated system of care for the frail elderly that is:

- Community-based
- Comprehensive
- Capitated
- Coordinated





What Makes PACE Work?

- Aligned incentives
 - PACE fully at-risk payment drives focus on good care outcomes
 - Payors Cost saving and predictable payments
 - Participants want to maintain health and remain living at home





The PACE Model Who Does It Serve?

- 55 years of age or older
- Living in a PACE service area
- Certified as needing nursing home care
- Able to live safely in the community with the services of the PACE program at the time of enrollment



Milestones in the PACE Model

History



Legislation authorizing PACE Demonstration





Congress authorizes permanent provider status



2001



First program achieves permanent PACE provider status



Publication of 2nd interim final PACE regulations enhancing opportunity for program flexibility



Reached first 100 PACE programs

2016





CMS issues proposed PACE rule

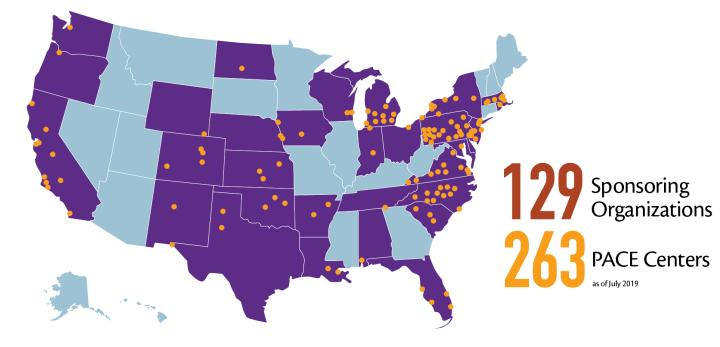
2019

New PACE Regulation



Status of PACE Development

(as of July 2019)

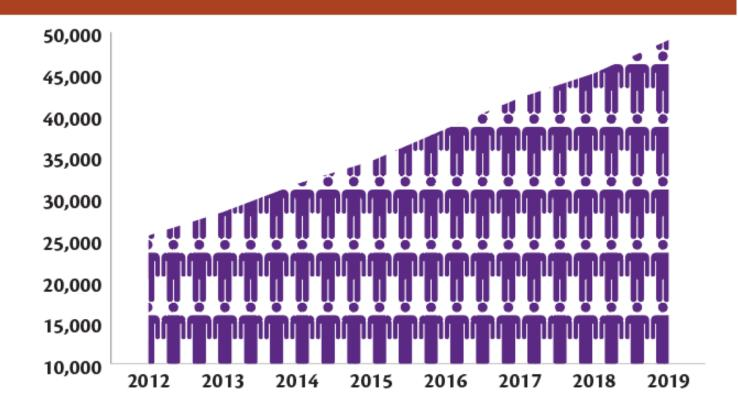


31 states have PACE programs



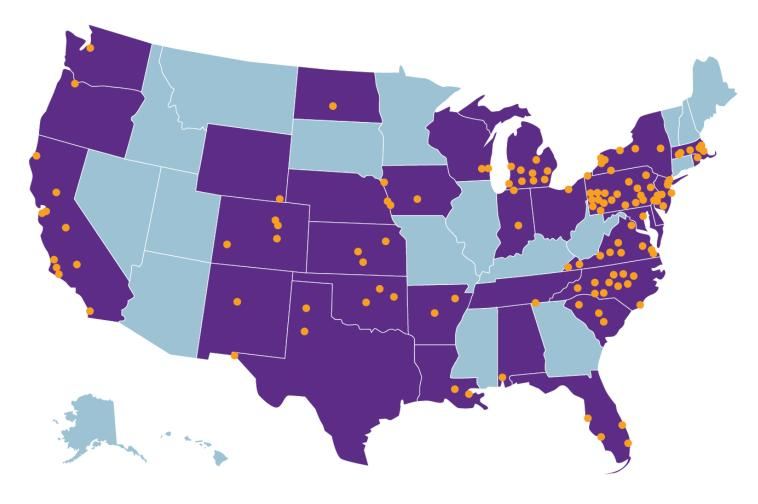
National Census Growth 2011 - 2019

PACE ENROLLMENT 51,000





PACE Programs Around The Country







The PACE Model Services Provided

- nursing
- physical therapy
- occupational therapy
- recreational therapy
- meals
- nutritional counseling
- social work
- medical care
- home health care

- personal care
- prescription drugs
- social services
- audiology
- dentistry
- optometry
- podiatry
- speech therapy
- respite care

All Medicare, Medicaid and medically necessary services

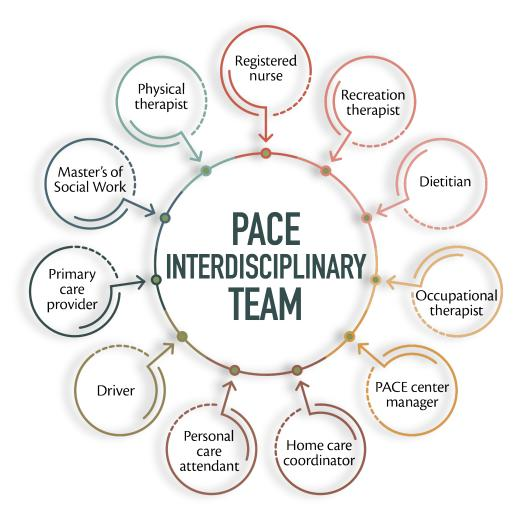


Integrated, Team Managed Care

- An interdisciplinary team
- Team managed care vs. individual case manager
- Continuous process of assessment, treatment planning, service provision and monitoring
- Focus on primary, secondary, tertiary prevention



Integrated Service Delivery and Team Managed Care





Capitated, Pooled Financing

- Medicare capitation rate adjusted for the frailty of the PACE enrollees
- Integration of Medicare, Medicaid and private pay payments



Source of Service Revenue

- PACE Programs receive approximately:
 - 61% of its revenue from Medicaid
 - 39% from Medicare

 (A small percentage of program revenue comes from private sources or enrollees paying privately)
 - 2019 Mean Medicare PMPM Rate: \$2,494
 - 2019 Mean Medicaid PMPM Rate: \$3,933
- PACE Programs are Medicare D providers



PACE Core Competencies

- Provider based model
- Tightly controlled care management and utilization systems
- Serves largely a nursing home eligible population in the community when enrolled
- Good care outcomes, high enrollee satisfaction and low disenrollment rates
- Established existing program with a proven track record
- Supporting family caregivers



National PACE Association Resources

www.NPAonline.org

- Core Resources Set for PACE (CRSP) (copyright NPA)
 - Core operational program components (i.e. policies, procedures and model materials)
 - Model PACE provider applications
- Financial Planning Tools (copyright NPA)
 - Case studies of successful sites
 - Baseline Scenario
 - Financial Proforma and Users Guide
 - Business Planning Checklist
- Exploring PACE Membership Category
- Resources for States



Questions?



