

National Study of Long-Term Care Providers (NSLTCP)

National Study of Long-Term Care Providers: 2012 National and State Results on Five Major Provider Types

> National Home and Community Based Services Conference September 17, 2014

> > National Center for Health Statistics Division of Health Care Statistics



Contributors to this Presentation

- Christine Caffrey
- Lisa Dwyer
- Lauren Harris-Kojetin
- Eunice Park-Lee
- Vincent Rome
- Manisha Sengupta
- Roberto Valverde



NCHS Long-Term Care Statistics Program

National Health Care Surveys' Mission

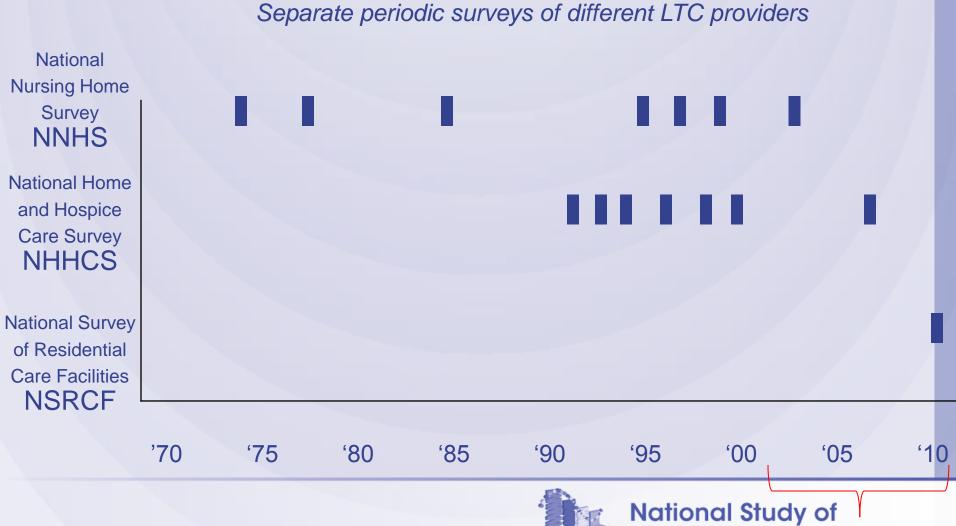
- To collect, analyze, and disseminate data on...
 - use, access, quality, and cost of health care provided in the United States and
 - health care organizations and professionals who deliver that care

Long-term care services providers surveyed

- National Nursing Home Survey (NNHS)
 - National Nursing Assistant Survey (NNAS) supplement
- National Home and Hospice Care Survey (NHHCS)
 - National Home Health Aide Survey (NHHAS) supplement
- National Survey of Residential Care Facilities (NSRCF)
- National Study of Long-Term Care Providers (NSLTCP)



NCHS LTC Provider Surveys: 1973 – 2010



Long-Term Care Providers

National Study of Long-Term Care Providers

National Health Care Surveys



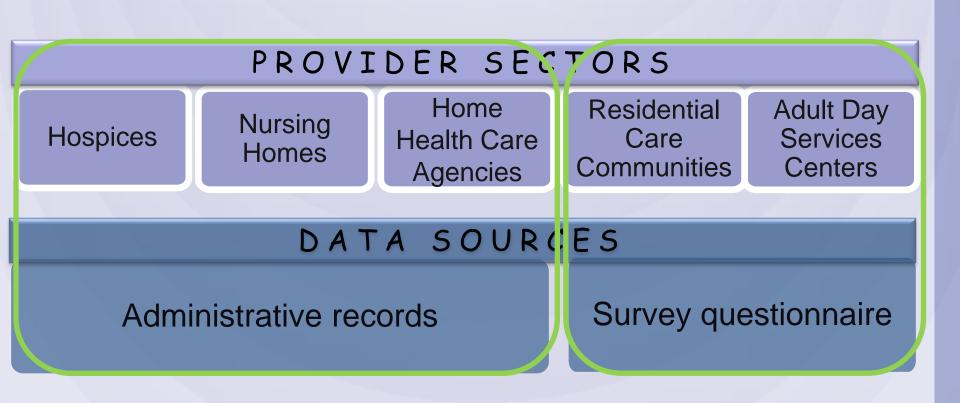
Goals

- Estimate supply and use of paid, regulated longterm care services.
- Estimate key policyrelevant characteristics and practices.
- Produce national and state-level estimates, where possible.
- 4. Compare among sectors.
- 5. Examine trends over time.





Provider Sectors and Data Sources





Administrative Data Sources (1)

Reference period is 3rd quarter 2012

- Nursing homes, home health agencies, hospices
 - CMS' Certification and Survey Provider Enhanced Reporting (CASPER, formerly known as Online Survey Certification and Reporting) data files
- Nursing home residents
 - Minimum Data Set Active Resident Episode Table (MARET) data
 - CASPER-nursing home file



Administrative Data Sources (2)

Reference period is calendar year 2011

- Home health patients
 - Outcome-Based Quality Improvement (OBQI) Case Mix Roll Up data (also known as Agency Patient-Related Characteristics Report data) from the Outcome and Assessment Information Set (OASIS)
 - Institutional Provider and Beneficiary Summary (IPBS)-Home health data
- Hospice patients
 - IPBS-Hospice data file



Survey Data Collection (2012-First Wave)

- Fielded September 2012 February 2013
- Adult day services centers—Census (5,254)
- Residential care communities—Census in some states and sample in others (11,690)
- Weighted response rates
 - -Adult Day Services Centers: 67%
 - -Residential Care Communities: 55%
- Target respondents: Directors



Residential Care Community Definition

- 4 or more beds;
- primarily an adult population;
- at least 1 resident at time of interview;
- licensed, registered, listed, certified, or otherwise
 regulated by the state to...
 - provide room and board with at least 2 meals a day;
 - provide around-the-clock on-site supervision; and
 - offer help with personal care <u>OR</u> health care-related services.
- •Exclusions: Nursing homes and providers exclusively serving adults with severe mental illness or ID/DD.



Core Topics—Providers

Bolded topics are available for all sectors

- <u>Basic operating characteristics</u>—Ownership, chain status, capacity, number served, Medicaid participation, part of a CCRC, years in operation, dementia special care unit
- <u>Services offered and how</u>—Dental, hospice, social work, case management, medication management, mental health, therapeutic, pharmacy, podiatry, skilled nursing, transportation
- <u>Staffing</u>—Nursing, social workers, activities staff
- <u>Practices</u>—Depression screening, disease management programming, EHR, person-centered practices



Core Topics—Users (Aggregate distributions)

Bolded topics are available on all sectors

- <u>Demographics</u>—Age, Race, Ethnicity, Sex, Medicaid use
- <u>Selected medical conditions</u>—Alzheimer's disease or other dementias, developmental disability, severe mental illness, depression
- <u>Physical and Cognitive Functioning</u>—**Need any ADL assistance** (transferring, **eating**, **dressing**, **bathing**, **toileting**, locomotion), wheelchair/scooter use
- <u>Health care use</u>—Overnight hospitalizations, rehospitalizations, ED use
- <u>Other characteristics</u>—Move-ins, move-outs and where went, left because of cost




2012 Wave Products

2013

- Survey restricted data for adult day services centers and residential care communities available through NCHS Research Data Center—October 30
- First overview report—December 12

2014

- State web tables to complement overview report
- Adult day-specific and residential carespecific data briefs with links to state estimates





Link to 2013 Overview Report

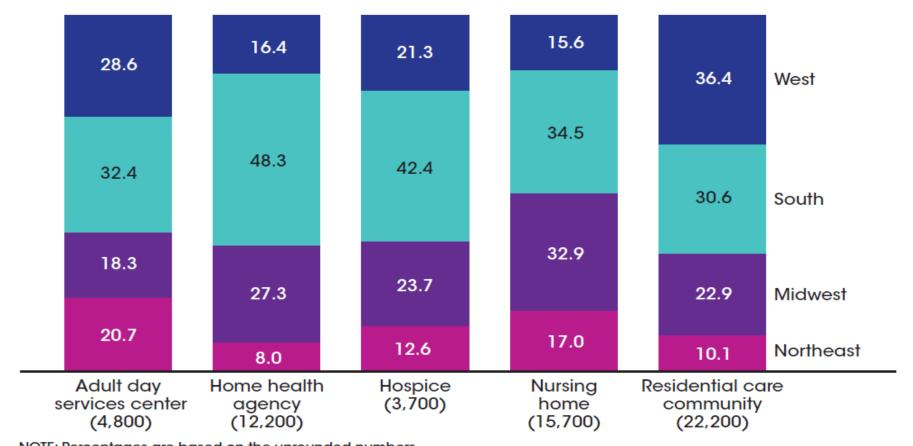
http://www.cdc.gov/nchs/data/nsltcp/ long_term_care_services_2013.pdf



Selected National Findings from the report: Long-Term Care Services in the United States: 2013 Overview



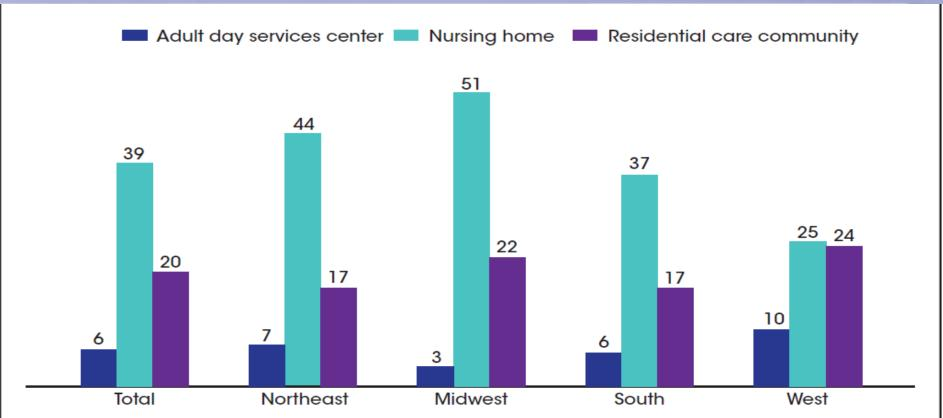
Percent distribution of long-term care providers, by provider type and region: United States, 2012



NOTE: Percentages are based on the unrounded numbers. SOURCES: CDC/NCHS, National Study of Long-Term Care Providers and Table 1 in Appendix B.



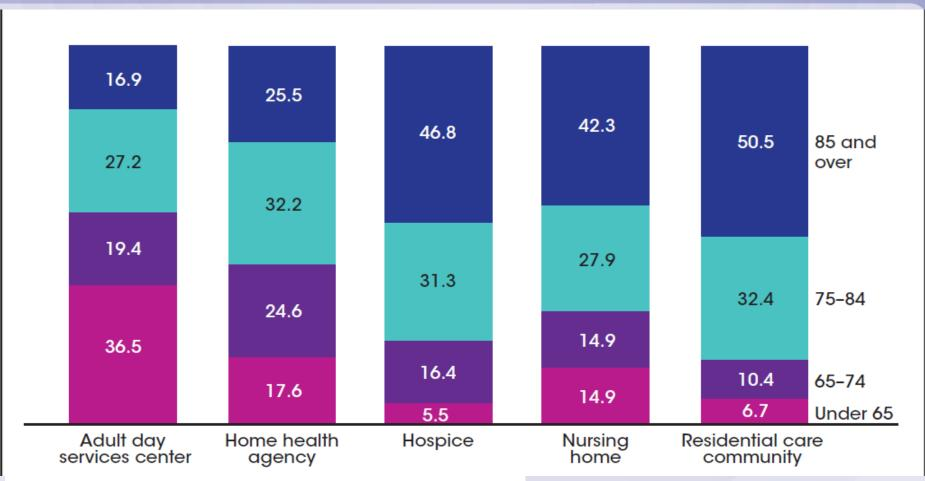
Capacity of long-term care services providers, by provider type and region: United States, 2012



NOTES: Capacity refers to the number of certified nursing home beds, the number of licensed residential care community beds, and the maximum number of adult day services center participants allowed. Capacity of providers is per 1,000 persons aged 65 and over. See Appendix A for definitions of capacity for each provider type. SOURCE: CDC/NCHS, National Study of Long-Term Care Providers.



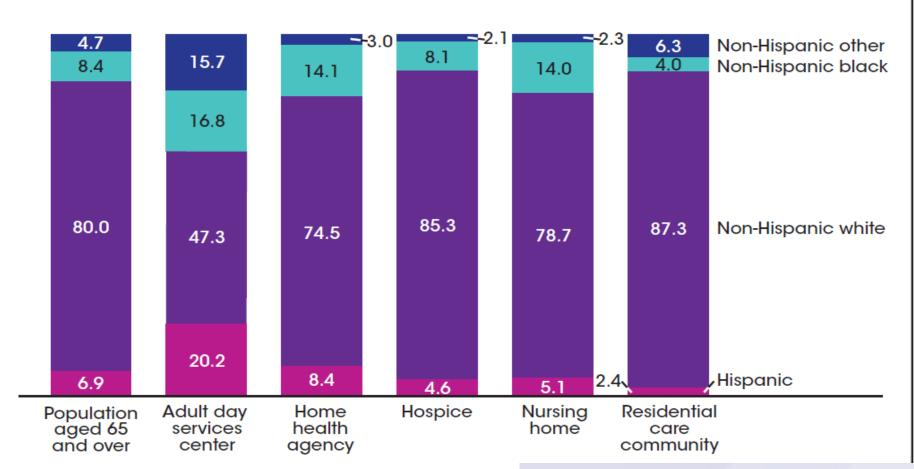
Percent distribution of users of long-term care services, by provider type and age group: United States, 2011 and 2012



SOURCE: CDC/NCHS, National Study of Long-Term Care Providers, 2012



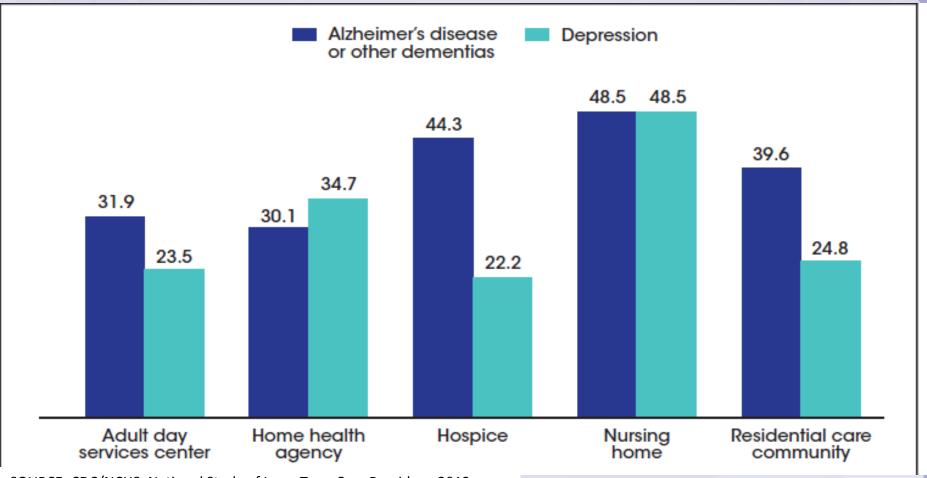
Percent distribution of users of long-term care services, by provider type and race and Hispanic origin: United States, 2011 and 2012



SOURCE: CDC/NCHS, National Study of Long-Term Care Providers, 2012



Percentage of Users of Long-Term Care Services with a Diagnosis of Alzheimer's Disease or Other Dementias and with a Diagnosis of Depression, by Type of Provider: United States, 2011 and 2012



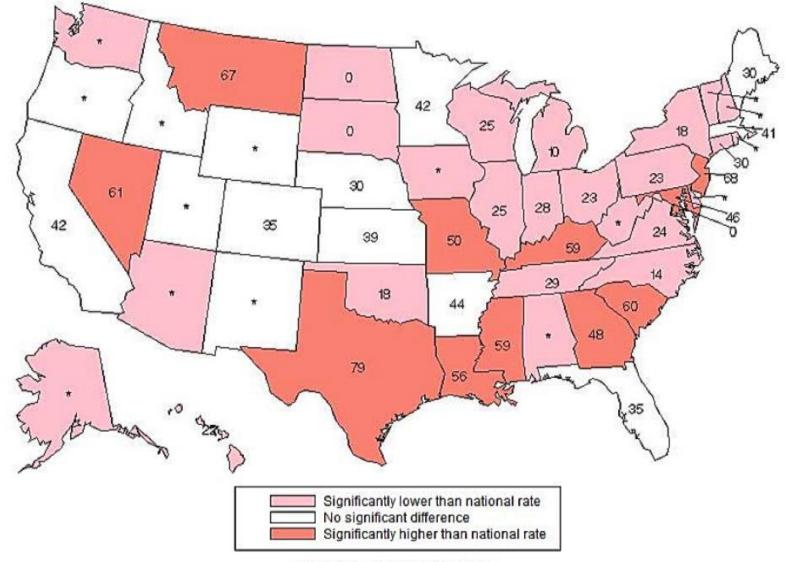
SOURCE: CDC/NCHS, National Study of Long-Term Care Providers, 2012



Selected State-level Findings from the 2012 NSLTCP

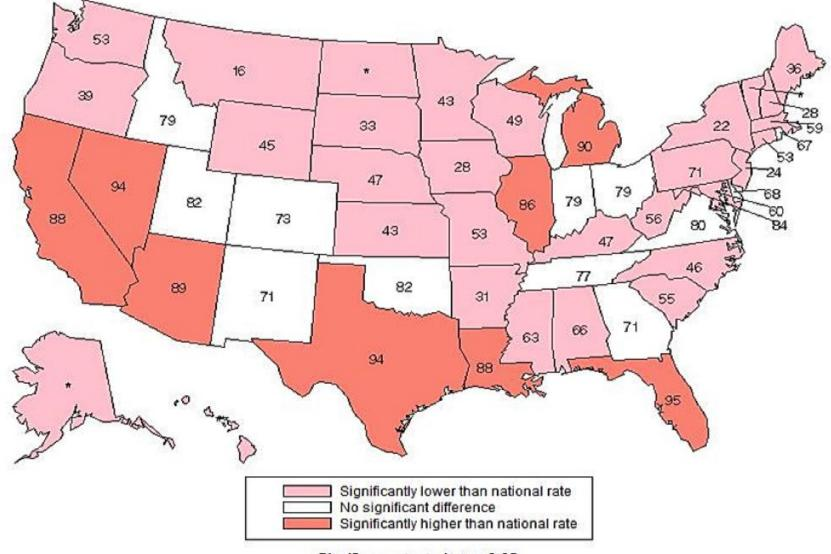


For-profit adult day services centers: United States, 2012



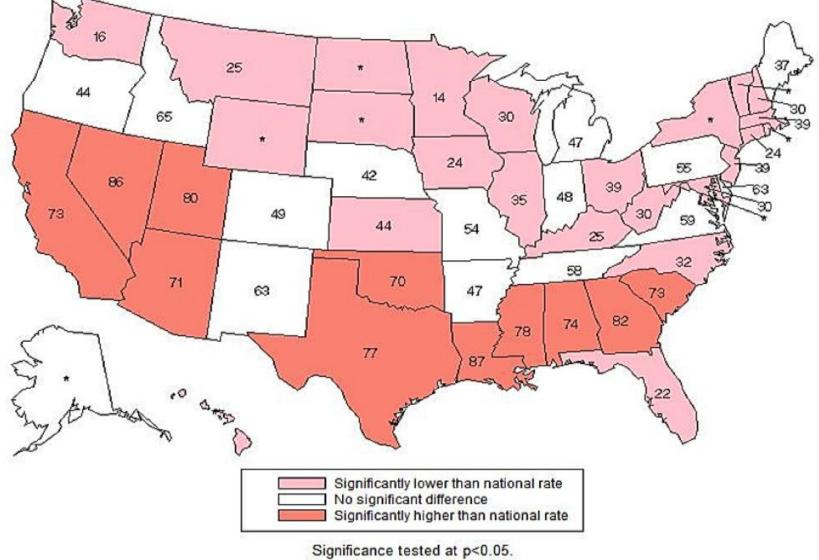
Significance tested at p<0.05. Note: The national rate is 40%

For-profit home health agencies: United States, 2012



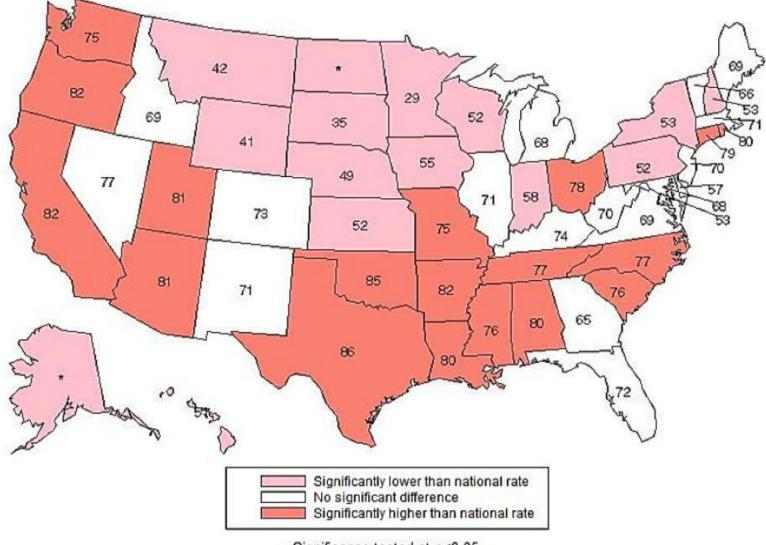
Significance tested at p<0.05. Note: The national rate is 79%

For-profit hospices: United States, 2012



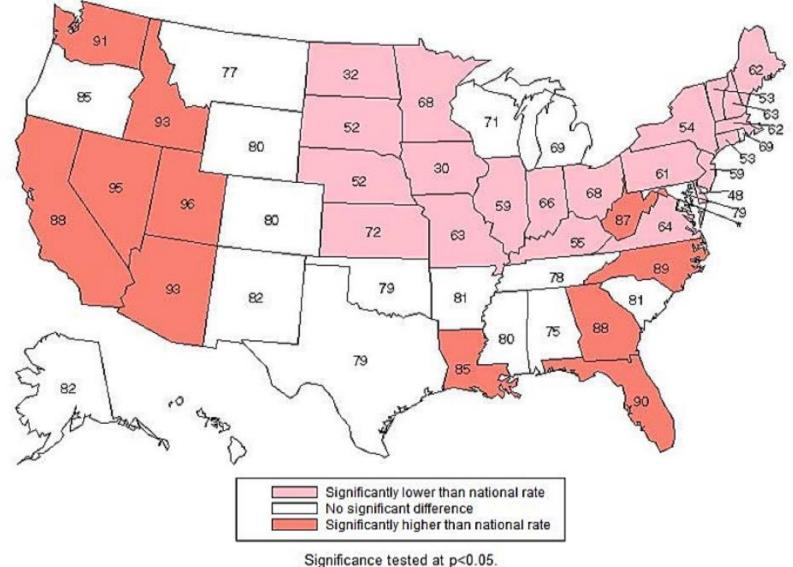
Note: The national rate is 57%

For-profit nursing homes: United States, 2012



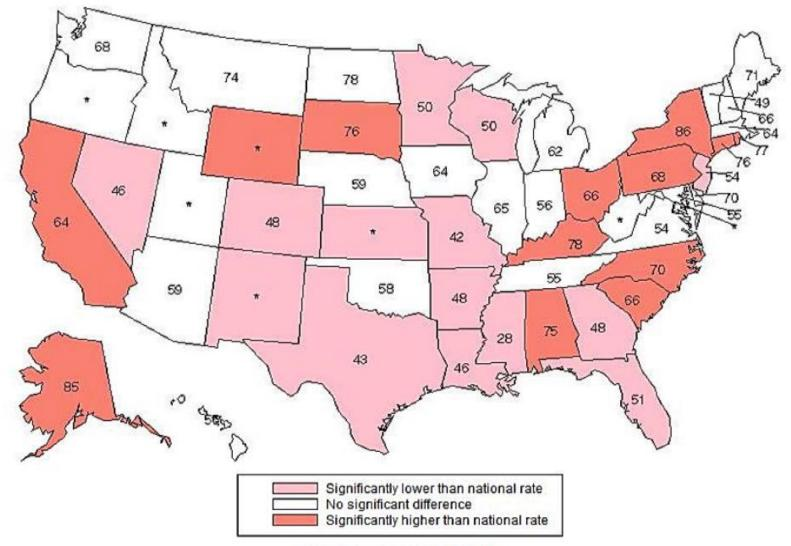
Significance tested at p<0.05. Note: The national rate is 69%

For-profit residential care communities: United States, 2012



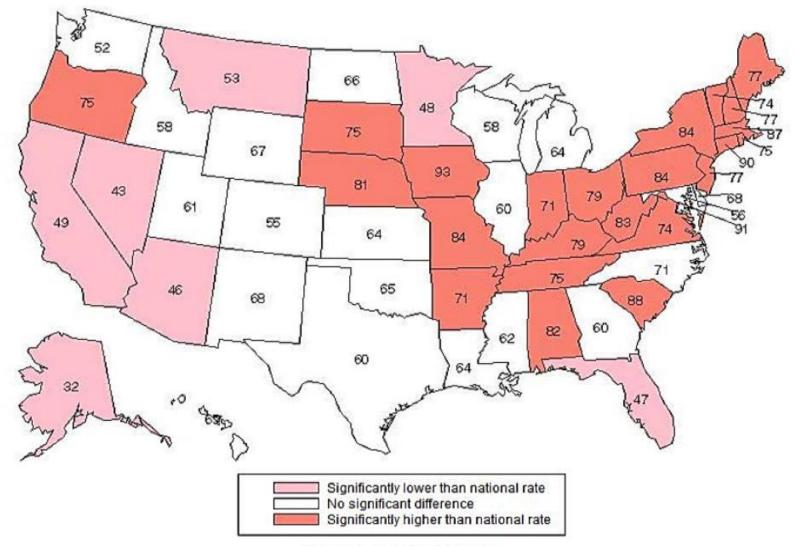
Note: The national rate is 78%

Adult day services centers in operation for 10 or more years: United States, 2012



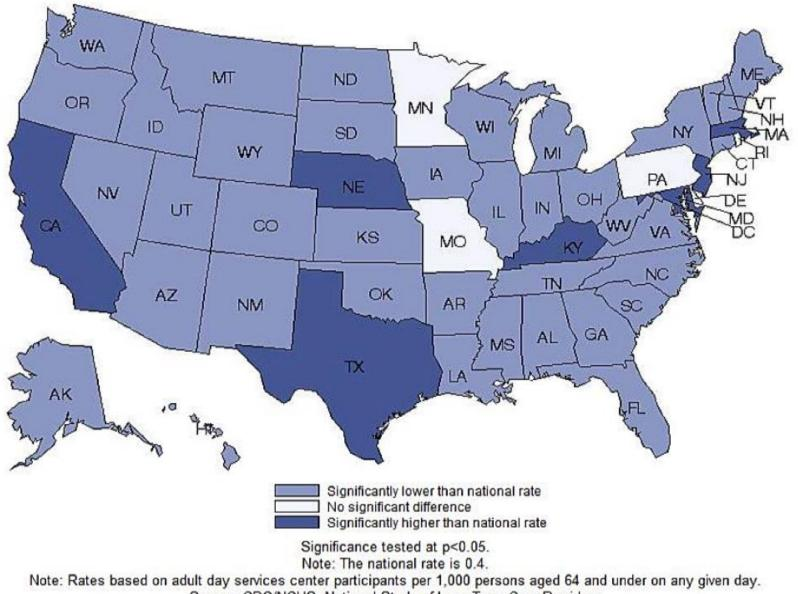
Significance tested at p<0.05. Note: The national rate is 60%

Residential care communities in operation for 10 or more years: United States, 2012

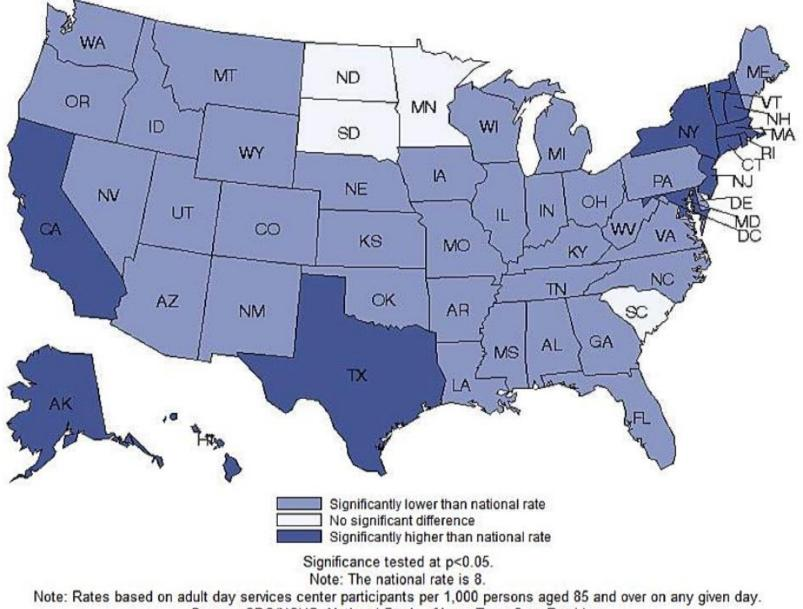


Significance tested at p<0.05. Note: The national rate is 61%

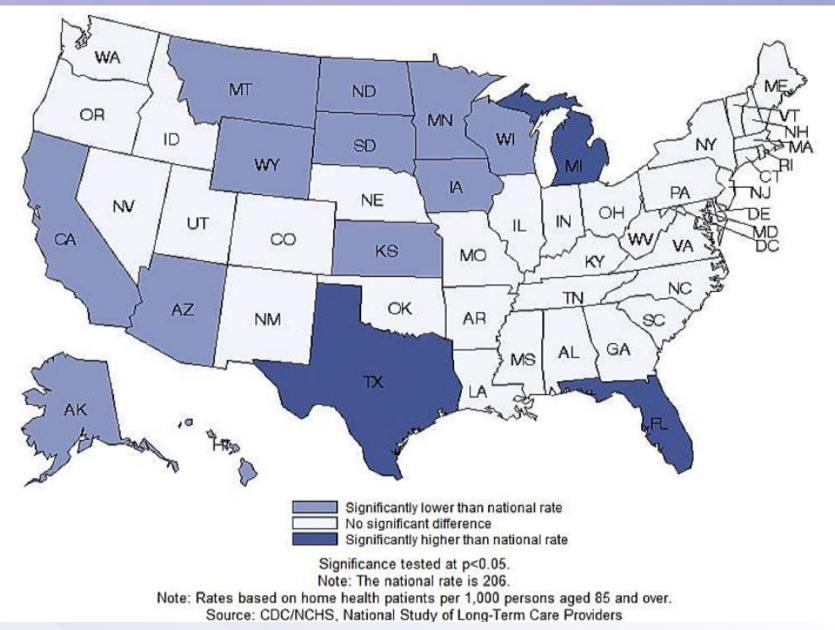
Adult day services center participants aged 64 and under: United States, 2012



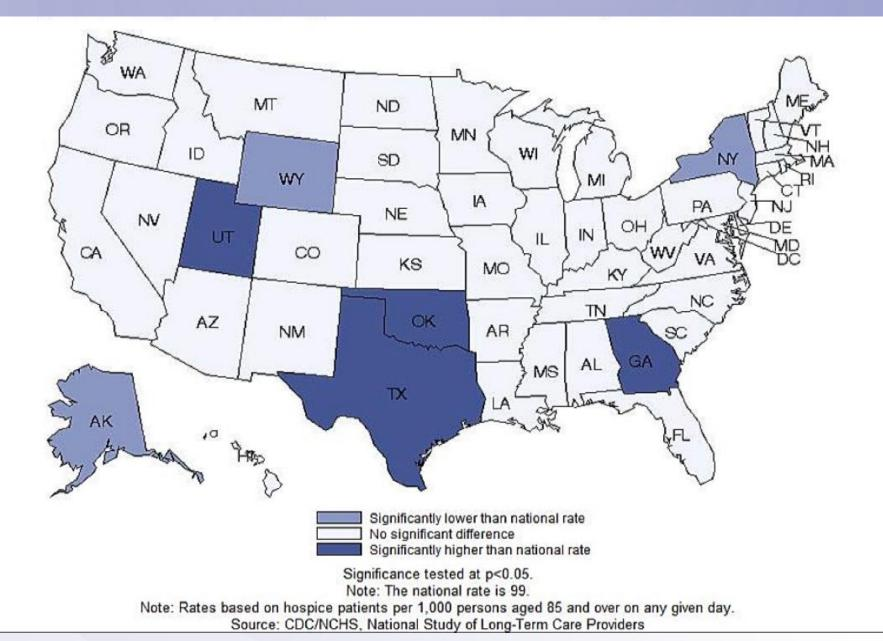
Adult day services center participants aged 85 and over: United States, 2012



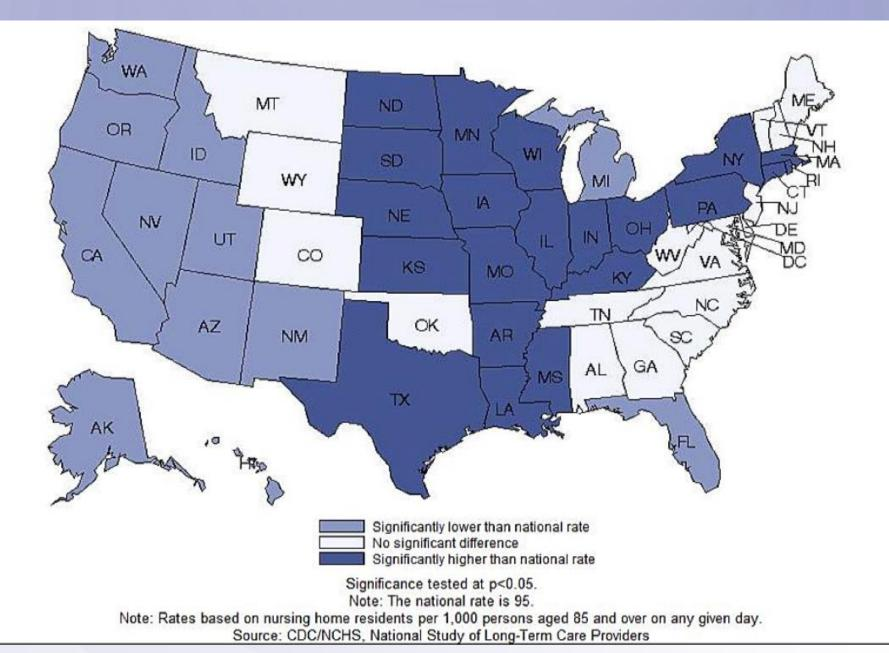
Home health patients aged 85 and over discharged in calendar year: United States, 2011



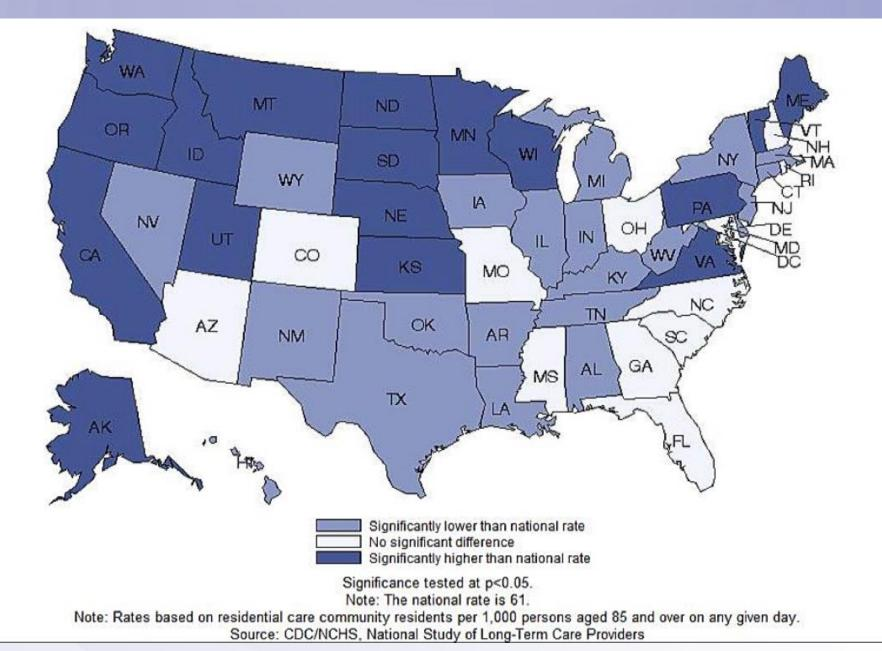
Hospice patients aged 85 and over in calendar year: United States, 2012



Nursing home residents aged 85 and over: United States, 2011



Residential care residents aged 85 and over: United States, 2012



California: selected user characteristics of across five provider types

	Adult day services center	Home health agency	Hospice	Nursing home	Residential care community
65 years and over	51%	86%	96%	81%	97%
85 years and over	14%	29%	52%	37%	58%
Alzheimer's disease or other dementias	24%	32%	32%	39%	32%
Depression	24%	33%	14%	35%	18%



Florida: selected user characteristics of across five provider types

	Adult day services center	Home health agency	Hospice	Nursing home	Residential care community
65 years and over	89%	87%	95%	86%	91%
85 years and over	32%	28%	47%	42%	44%
Alzheimer's disease or other dementias	67%	33%	44%	48%	44%
Depression	22%	39%	24%	47%	24%



Minnesota: selected user characteristics of across five provider types

	Adult day services center	Home health agency	Hospice	Nursing home	Residential care community
65 years and over	69%	81%	95%	90%	95%
85 years and over	17%	29%	50%	54%	47%
Alzheimer's disease or other dementias	36%	25%	36%	48%	36%
Depression	40%	35%	19%	56%	25%



New York: selected user characteristics of across five provider types

	Adult day services center	Home health agency	Hospice	Nursing home	Residential care community
65 years and over	77%	82%	95%	86%	93%
85 years and over	22%	28%	47%	44%	45%
Alzheimer's disease or other dementias	30%	32%	38%	51%	35%
Depression	25%	30%	19%	43%	19%



Texas: selected user characteristics of across five provider types

	Adult day services center	Home health agency	Hospice	Nursing home	Residential care community
65 years and over	57%	80%	94%	84%	95%
85 years and over	11%	21%	44%	38%	47%
Alzheimer's disease or other dementias	14%	31%	53%	55%	43%
Depression	22%	38%	28%	53%	25%



2014 NSLTCP (Wave 2)

- Survey data collection (adult day, residential care)
 - Field June through December 2014
 - Shorter questionnaire—< 30 minutes to complete</p>
 - Target response rate of > 65%
- Administrative data (home health, hospice, nursing home)
 - Obtain same CMS data for 2013/2014 reference period
 - Explore possibility of additional data sources
- Data products planned for release in 2015/2016



On-Going Monitoring

- 2012 wave of NSLTCP provides a baseline to monitor the effects of the ACA and other policy changes
- Infrastructure in place to collect data for adult day services centers and assisted living and similar residential care communities
- Potential to collect primary data on other sectors or add content to current surveys



http://www.cdc.gov/nchs/nsltcp.htm

CDC Home NCHS Centers for Disease Control and Prevention All CDC Topics Choose a topic above CDC 24/7: Saving Lives. Protecting People.™ SEARCH A-Z Index A B C D E M N O P Q R S T U V W X Y Z # GH National Study of Long-Term Care Providers National Study of Long-Like NCHS on Facebook NCHS Home > Surveys and Data Collection Systems > National Health Care Surveys Term Care Providers 🖂 Email page link About NSLTCP Recommend 22 🔰 Tweet < 11 Share 📥 Print page Survey Methodology, The National Study of Long-Term Care Providers Documentation, and Data (NSLTCP) is a groundbreaking new initiative to Files What's New monitor the diverse and evolving long-term care Study Products and field and inform long-term care planning and Publications Long-Term Care Services in the United policymaking. NSLTCP is using data from surveys States: 2013 Overview 🔂 [PDF - 2.90 MB] of residential care communities 🔂 [PDF - 168 Listserv KB1 and adult day services centers 📆 [PDF - 2012 National Study of Long-Term Care 152 KB] and administrative data on home health Providers (NSLTCP) Survey Data Related Sites agencies, nursing homes and hospices to produce National Study of Long-Term Care representative national and state estimates of the Surveys and Data Providers Factsheet TIPDE - 159 KB] supply, use, and characteristics of these five Collection Systems Long-Term Care Listsery Membership major sectors of the long-term care industry. National Nursing Home Contact Us: available NSLTCP will be conducted every other year Survey Subscribe to the free LTC listsery and starting in 2012. Long-Term Care τĒ. receive e-mail alerts about program National Home and Statistics Branch events, release of public-use data files, National Center for Hospice Care Survey data products and NCHS reports. Health Statistics National Survey of 3311 Toledo Road **Residential Care** Hyattsville, MD 20782 Facilities 1-800-232-4636 (301) 458-4747 Contact CDC-INFO 42 File Formats Help:

Like

Email

Print

ト



National Study of Long-Term Care Providers

Eunice Park-Lee eparklee@cdc.gov

Manisha Sengupta msengupta@cdc.gov

Division of Health Care Statistics National Center for Health Statistics 301-458-4747



National Center for Health Statistics Division of Health Care Statistics